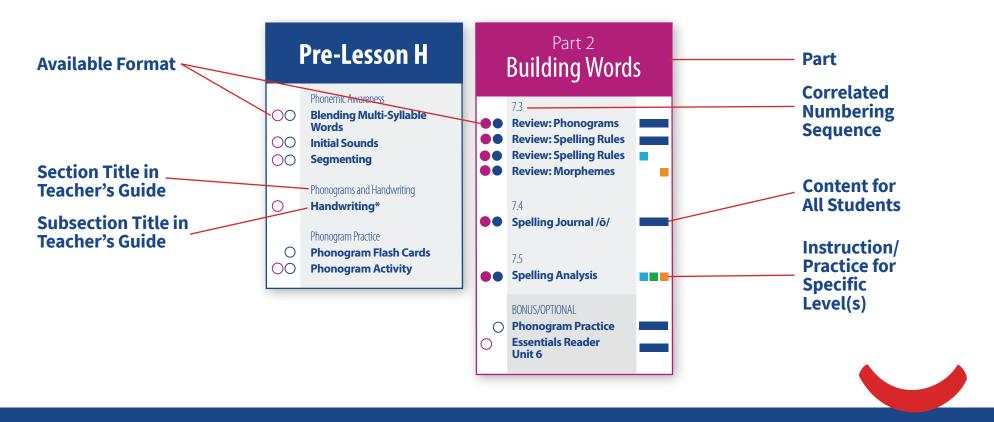
UNITS 1-7



Students should begin with the Essentials Placement Test. Then use this guide to plan lessons with Essentials print, Essentials Online, or both in conjunction. See the legend to find activities designed for all students or divided by levels of application. Please note: Part 5 Check Your Understanding is found only in the printed materials; however, PDFs of this portion of the print curriculum are included in the online course.

	FORMAT		DIFFERENTIATION / LEVELS
	Required Available in the printed materials as well as online. Users may choose to complete the content with the printed materials or online activity or both options.	All	All Core content that all students using Essentials Levels A, B, or C should complete. Use the printed materials or the online activity or both.
	Required Available in the printed materials only; instructions found within the scripted lessons inside the Teacher's Guide.	Α	Level A Beginner content for students using Essentials Level A.
	Optional Available in the printed materials only; instructions found within the scripted lessons inside the Teacher's Guide.	В	Level B Intermediate content for students using Essentials Level B.
P	Optional Available in the online course only.	C	Level C Advanced content for students using Essentials Level C.



PRE-LESSONS **(**



Introduce key phonemic awareness concepts, preteach the A-Z phonograms, and incorporate additional handwriting instruction across 10 pre-lessons.**

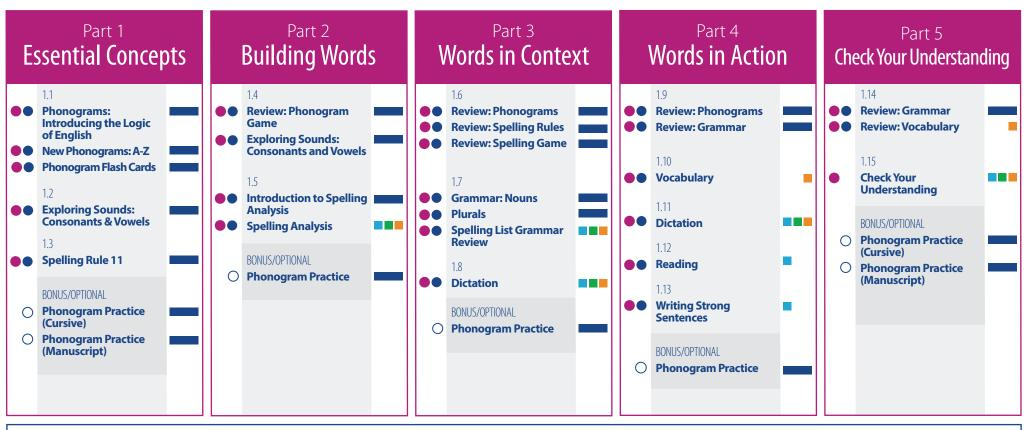
Pre-Lesson A Pre-Lesson B		Pre-Lesson C		Pre-Lesson D		Pre-Lesson E			
00 00 00 00 00	Phonemic Awareness A Kinesthetic Awareness of Sounds See and Feel the Sounds Phonograms and Handwriting Phonograms Handwriting* Phonogram Practice Phonogram Flash Cards Phonogram Activity	00 00 00	Phonemic Awareness Blending Compound Words Phonograms and Handwriting Phonograms Handwriting* Phonogram Practice Phonogram Flash Cards Phonogram Memory	00 00 00	Phonemic Awareness Blending Phonograms and Handwriting Phonograms Handwriting* Phonogram Practice Phonogram Flash Cards Phonogram Activity	00 00 00	Phonemic Awareness Blending One-Syllable Words Phonograms and Handwriting Phonograms Handwriting* Phonogram Practice Phonogram Flash Cards Phonogram Activity	00 00 00 00	Phonemic Awareness Blending Two-Syllable Words Phonograms and Handwriting Phonograms Handwriting* Phonogram Practice Phonogram Activity Phonogram Flash Cards
	Pre-Lesson F		Pre-Lesson G		Pre-Lesson H		Pre-Lesson I		Pre-Lesson J
000	Phonemic Awareness Blending Two-Syllable Words Phonograms and Handwriting Handwriting* Phonogram Practice Phonogram Flash Cards Phonogram Activity	000	Phonemic Awareness Blending Multi-Syllable Words Phonograms and Handwriting Handwriting* Phonogram Practice Phonogram Flash Cards Phonogram Activity	00 00 00 0	Phonemic Awareness Blending Multi-Syllable Words Initial Sounds Segmenting Phonograms and Handwriting Handwriting* Phonogram Practice Phonogram Flash Cards	000000000000000000000000000000000000000	Phonemic Awareness Final Sounds Segmenting Words Phonograms and Handwriting Handwriting* Phonogram Practice Phonogram Flash Cards Phonogram Activity	00 00 00	Phonemic Awareness Segmenting Syllables Medial Vowel Sounds Phonograms and Handwriting Handwriting* Phonogram Practice Phonogram Flash Cards Phonogram Activity

^{*}Use the Rhythm of Handwriting curriculum and follow the handwriting style of your choice.
**If following the online course, the A-Z phonograms are introduced by Pre-Lesson E.





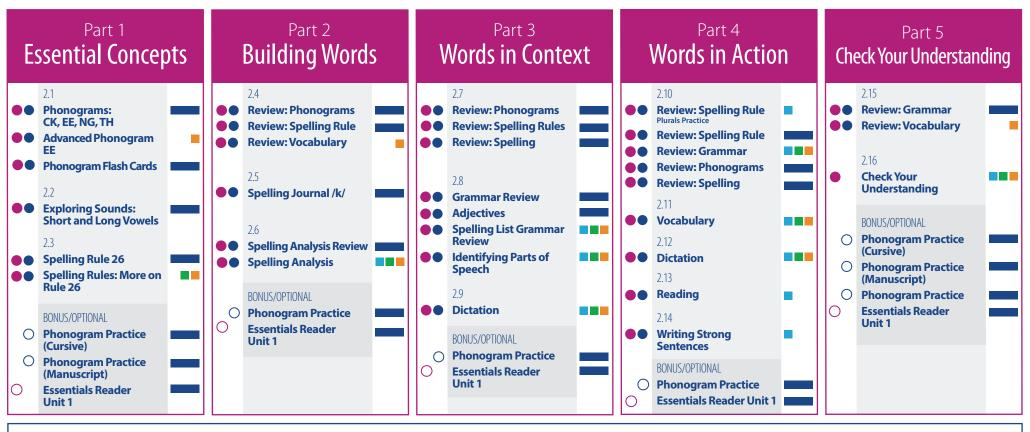




NOTES		








UNIT 3 PABC





INOT	

*Individual leveled online activities

NINTES









<u> </u>	

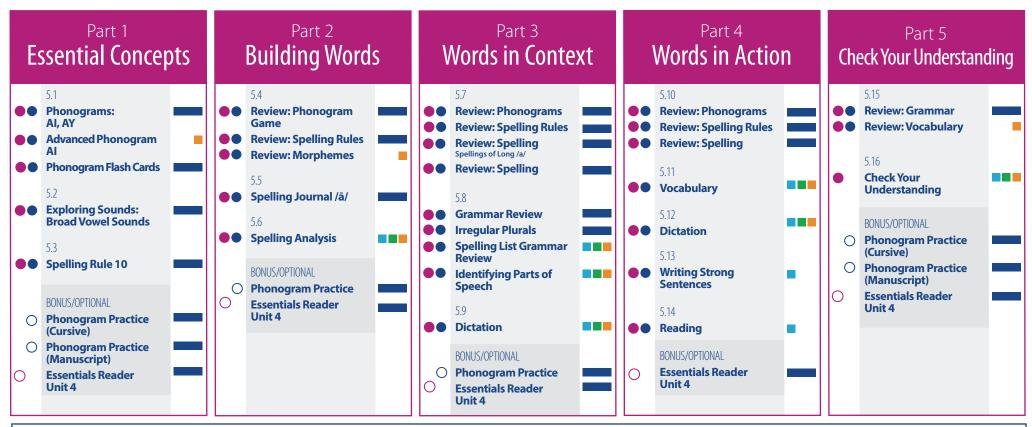
*Individual leveled online activities

NOTES









UNIT 6 PABC





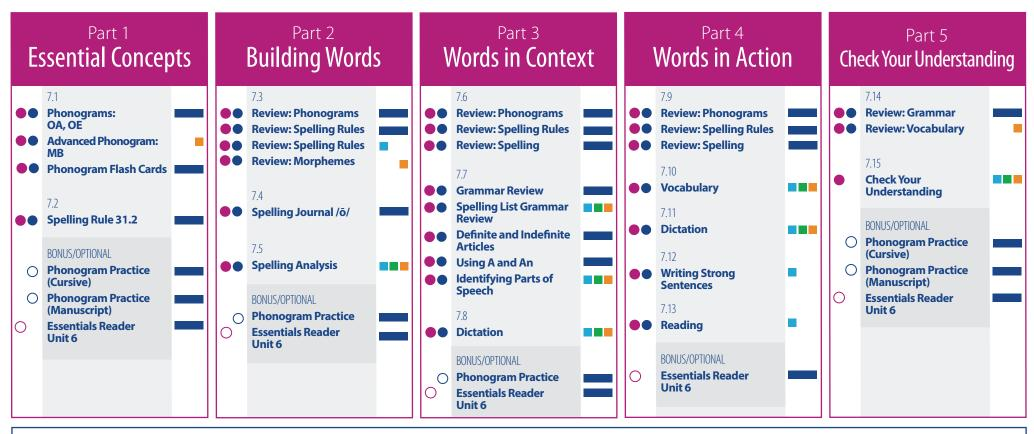
NOIE	ES		
			_

*Individual leveled online activities









				•	